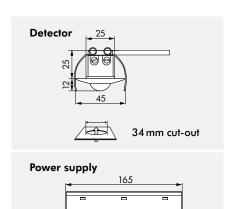

## **LUXOMAT® PD9-1C-FC**



"Size comparison"



L 165 x W 24 x H 24 mm





### Channel 1 (Control the lighting)

1/ 1000 W,  $\cos \varphi = 1$ ; 500 VA,  $\cos \varphi = 0.5$ 

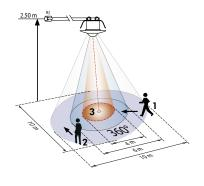
15 sec. - 30 min. or impulse

( 10 - 2000 Lux

# ☆ □ 🛣

### (i) PRODUCT INFORMATION

- One channel to switch the lighting
- Inspite of small dimensions it switches all types of light fixtures using high performance relay with in rush current limitation especially for electronic ballasts.
- Settings of photo electric switch and follow-up time with potentiometers at the sensor supply!
- Special version with spring-clamps for easy and time-saving installation into ceilings or directly built into light fittings
- Power supply fits through hole for sensor part in ceiling
- Typical applications: offices, conference rooms, hospitals, galleries, nursery schools



1 Walking towards

2 Walking across

3 Smaller movements

### ■ ACCESSORY (OPTIONAL)



Description	Colour	Part number
PD9-1C-FC	white	92902
PD9-1C-FC	silver	92903
Accessory (optional)		
Cover ring for PD9 (35 mm)	white, RAL9010	92238
Cover ring for PD9 (35 mm)	silver, RAL9006	92237
Cover ring for PD9 (35 mm)	anthracite, RAL7021	92235